

# TECHNICAL INFORMATION BULLETIN Metal Halide

Order Code: 60961 Description: M320X/U/PS EYE

#### ANSI CODE M132/E, 154/E

Max starting current

• High Output, Universal Metal Halide
FEATURES: • High initial and maintained lumens

High initial and maintained lumensSuperior lamp to lamp color consistency

Pulse Start Performance

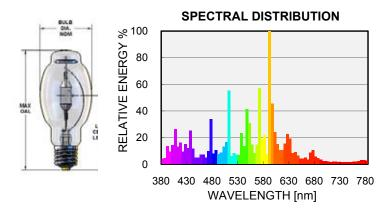
PERFORMANCE DATA			
Initial lumens	31000(V) 29000(H)	lm	
Mean lumens at 11 hours/start	23000(V) 20000(H)	lm	
Rated average life	20000(V) 15000(H)	hr	
Correlated color temperature	4000	°K	
Color rendering index [Ra]	65		
Operating position	Universal		
Warm-up time (90%lumens)	<6	min	
Time to hot re-start (max)	10	min	

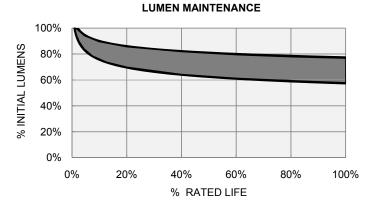
Time to hot re-start (max)	10	min		
ELECTRICAL CHARACTERISTICS				
Nominal lamp wattage	320	W		
Nominal lamp voltage	135	V		
Nominal lamp current	2.63	A <sub>RMS</sub>		
Current crest factor	1.8			
Ballast requirements				
Open Circuit Voltage	254	V <sub>RMS</sub>		
-30°C(-22°F)	359	$V_{PEAK}$		
Min starting current	2.1	A <sub>RMS</sub>		

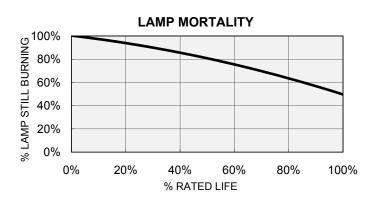
3.2

 $A_{RMS}$ 

PHYSICAL DESCRIPTION				
Effective arc length	36(1.4)	mm (in)		
Maximum overall length	211(8.31)	mm (in)		
Light center length	127±5	mm (in)		
Bulb diameter	90(3.5)	mm (in)		
Base to bulb eccentricity	3°	max		
Maximum base temperature	210 (410)	°C (°F)		
Maximum bulb temperature	400 (752)	°C (°F)		
Bulb designation	BT28			
Bulb material	Borosilicate (hard glass)			
Arc tube material	Quartz			
Bulb finish	Clear			
Base designation	E39			









## TECHNICAL INFORMATION BULLETIN Metal Halide

### **A** WARNING

This lamp can cause serious skin burn and eye inflammation from short-wave ultraviolet radiation if outer envelope of the lamp is broken or punctured. Do not use where people will remain for more than a few minutes unless adequate shielding or other safety precautions are used. Lamps that will automatically extinguish when the outer envelope is broken or punctured are commercially available.

#### **RISK OF ELECTRIC SHOCK**

•Turn power off before inspection, installation or removal •Protect lamp from direct contact with liquids to avoid breakage from thermal shock

#### **RISK OF FIRE**

Keep combustible materials away from lamp during operation

#### UNEXPECTED LAMP RUPTURE MAY CAUSE INJURY, FIRE, OR PROPERTY DAMAGE

•Do not exceed rated ballast voltage •Do not use lamp if outer glass is scratched or broken. •Do not use beyond rated life •Do not turn on lamp until fully installed •Use only with a fixture and ballast rated for this product •Turn lamp off at least once a week for 15 minutes •Electrically insulate any metal to glass support in fixture

## A CAUTION

#### **RISK OF BURN**

·Allow lamp to cool before handling.

#### LAMP MAY SHATTER AND CAUSE INJURY

•Do not use excessive force when installing lamp •Dispose of lamp in a closed container

#### LAMP OPERATING INSTRUCTIONS

This is a discharge lamp and requires some time to restart and come up to full brightness after a power interruption. If power supply dips or is interrupted, lamps may extinguish and not restart.

Turn off power supply for 10-15 minutes and allow lamp to fully cool. Lamp will restart when power is restored.

R Conforms to:
USA: 21CFR1040.30 Canada: ANSI 136.1-2000

Hg Lamp contains Mercury.

Manage in Accord with Disposal Laws