

Date:	Project:
Prepared for:	Туре:

Emergency Remote Head

Comments:

LED EMERGENCY REMOTE HEAD

SINGLE HEAD | DOUBLE HEAD



LED Emergency Remote Head (Single Head) EM1-1-2W-V1















LED Emergency Remote Head (Double Head) EM1-2-4W-V1

SPECIFICATIONS

Designed for Use with **Emergency Battery Units** Surface-Mount Adjustable Tilt & 180° Rotation Input Voltage: 5-12VDC IP40 - Suitable for Damp Locations Functioning Temperature: 0°c to 40°c

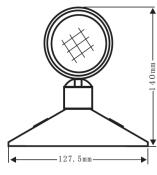
AVAILABILITY

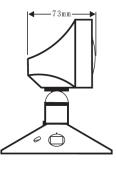
Single-Head / Double-Head 5000K 5-12VDC

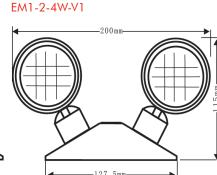
*This icon indicates a STOCK item: Look for this Same Day Shipping icon below in 'Ordering Information' for products that ship out on the same day (orders must be placed before 3pm EST)

DIMENSIONS

EM1-1-2W-V1







ORDERING INFORMATION

SERIES	HEADS	POWER (WATTS)	LUMENS	COLOR TEMPERATURE	MODEL NUMBER
EMERGENCY LED REMOTE HEADS	SINGLE-HEAD	2W	250	5000K	EM-1-2W-V1
	DOUBLE-HEAD	4W	2 X 250	5000K	EM-2-4W-V1