BOXLED® BL736LED

NEMA 4X | IP66 | 3G | IK09 | Sanitation listed 🖤 👀

Visit www.designlights.org to confirm specific DLC model listing

IIGIIDAI

Delivered Lumens: 15,000 - 24,210 lm

Input Wattage:

Up to 103 lm/W

Projected Lumen

Maintenance: L₀₀@ >60,000 hrs.

Colour Temperatures: 3500K, 4000K, 5000K

150W - 230W

Efficacy:

Type: _____ Project: _____

> Surface and chain mount standard; hook, t-bar and pendant mounting optional

Conforms to ANSI / NSF STD NO 2

- Weight: 15 lbs. / 7 kg.

The **BOXLED**[®] is wet location, IP66 rated. Durable powder coated die-cast construction provides resistance against moisture, dust and corrosion.

Parabolic aluminium reflector and microprismatic tempered glass diffuser provides optimized light distribution and glare reduction. The **BOXLED**[®] is ideal for damp or wet applications including food preparations areas, warehouses, factories, gymnasiums, loading docks, logistic centers, natatoriums and open ceiling environments.

Config	jurations
COLING	Juialions

MODEL	OPERATION	LUMENS	DISTRIBUTION	COLOUR TEMP	INPUT	MOUNTING	OPTIONS			
BL736LED	HT (AC only)	LO (15,000)	MBD (medium beam)	WT351 (3500K)	120-277V	[blank] (surface mount-std.)	SS ⁵ (stainless steel hardware)			
		HO (24,210)	WBD (wide beam)	WT40 (4000K)	347V		FP (fuse protection)			
			ASY (asymmetric)	WT501 (5000K)			SP (5 kV at 10kA surge protection)			
							EOS (external occupancy sensor)			
							EM ⁶ (90 min emergency backup)			

NOTE¹: may be a longer lead time; NOTE²: PK, SPK options, min 6"; NOTE³: hook mount configuration requires factory install, NOTE⁴: specify length for AC: 50", 72", 150", 250" fully adjustable; NOTE⁵: order SS for natatorium applications; NOTE⁵: 90 minute run time, remote mounted, not available in 347V NOTE: please see below for available accessories (to be ordered as a separate line item).

HOUSING:

- Low copper die-cast marine grade aluminum with integrated heat sink
- RAL 7040 grey powder coat finish
- Stainless steel hooks and housing latches
- Durable silicone perimeter gasket

ELECTRICAL:

- AC Input: 120-277V, 50-60Hz
- AC Input: 347V, 50-60Hz

REFLECTOR:

Parabolic specular polished aluminum reflector offered in wide (70°) and medium (30° x 40°) and asymmetric (70° x 30°) configurations.

OPERATING TEMPERATURE:

-30°C to +45°C

DIMMING:

0 - 10V dimming to 1% is standard. Compatible with most dimming systems.

DIFFUSER:

4mm tempered glass diffuser with microprismatic external surface to reduce glare.

MOUNTING:

Surface mount and chain hang configurations are standard with integrated stainless steel mounting brackets and eyelets. Additional mounting systems offered include hook, aviation cable, t-bar and pendant.

POWER LINE/FEED:

72" black, 18AWG, 300/600V, 5 conductor cord with $1/2^{\rm m}$ pre-stripped leads for quick in-field connection.

SANITATION LISTED:

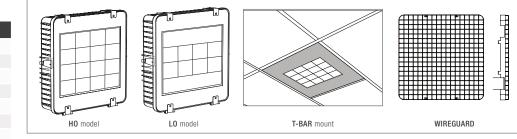
Meets all food equipment NSF/ANSI 2 standards. The **BOXLED**[®] is suitable for use in food equipment environments.

WARRANTY:

5 year LED warranty, see website for full warranty details.

PHOTOBIOLOGICAL HAZARD:

Risk Group 0 (riskfree) rating (EN62471).



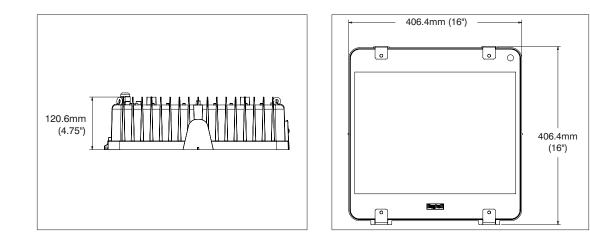
BoxLED[®] accessories

MODEL	DESCRIPTION				
WG	wire guard				
T-BAR	t-bar mounting trim				
SRC	shatter resistant coating				
PK ²	pendant kit				
SVLPK ²	swivel pendant kit				
HK ³	hook mount				
AC ⁴	aviation cable				
TPM	twin post top mount				
QPM	quadruple post top mount				
Boxl FD®					

BoxLED

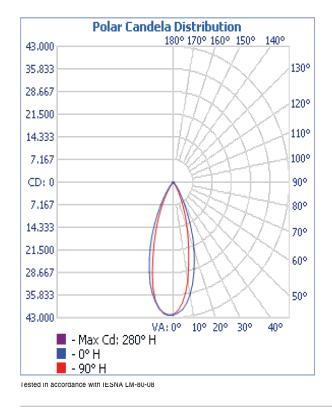
9

Dimensions



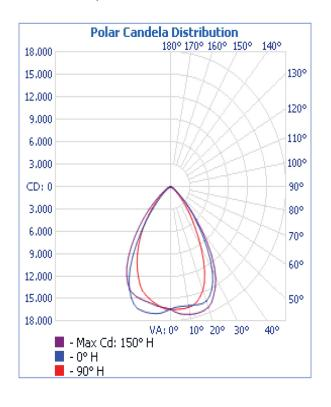
BL736LED-HT-HO-MBD-WT40-120-277V





BL736LED-HT-HO-WBD-WT40-120-277V

Luminous Intensity Distribution



Energy Chart

MODEL	EFFICACY	WATTAGE	LUMEN OUTPUT	CRI	L80 HOURS
BL736LED-HT-LO-MBD-WT40	100 lm/W	150	15,000	+80	>60,000
BL736LED-HT-LO-WBD-WT40	101 lm/W	150	15,170	+80	>60,000
BL736LED-HT-HO-MBD-WT40	101 lm/W	233	23,710	+80	>60,000
BL736LED-HT-HO-WBD-WT40	103 lm/W	233	24,210	+80	>60,000



