



UV-SI

Designlights Consortium™ PREMIUM qualified for High-Bay Luminaires for Commercial and Industrial Buildings

Туре:		
Project:		

Delivered Lumens:

13.600 - 25.400 lm

Input Wattage:

100W - 200W

Efficacy:

Up to 134 lm/W

Colour Temperatures:

4000K, 5000K

Projected Lumen Maintenance:

 L_{00} @ >60,000 hrs.



Cast aluminum eye bolt

No external hardware

Seamless exterior for easy cleaning

The NUVOLA SL is IP69K and IP66 rated for applications that require high pressure and high temperature washdown for sanitation.

The NUVOLA SL is ideal for wet, dust filled and sanitary applications including food preparation, bottling facilities, meat packing, food service and other high ceiling wet locations.

Configurations

MODEL	OPERATION	LUMENS	COLOUR TEMP	DISTRIBUTION	INPUT	MOUNTING	OPTIONS
NUV-SL	HT	VLO (12,400)	WT40 (4000K)	² MBD (50° beam)	120-277V	MB (surface mount)	OS ⁵ (occupancy sensor IP65)
		LO (14,800)	WT50 (5000K)	WBD (90° beam)	3347V	CH (chain hang kit)	
		MO (19,100)		² VWBD (120° beam)		PK4 (pendant kit)	
		HO ¹ (24,400)					

NOTE1: HO model is not available in 347V; NOTE2: longer lead time and not DLC listed; NOTE3: 347V is availabe in 5000K ONLY; NOTE4: specify length for PK: 6"minimum; NOTE5: consult factory for 347V sensor

HOUSING:

- Cast aluminum seamless housing
- No external hardware or fasteners
- Silver powder coat finish
- Cast aluminum eye bolt

ELECTRICAL:

- AC Input: 120-277V, 50/60Hz.
- AC Input: 347V, 50/60Hz.

POWER LINE/FEED:

60" black, 18AWG, 300/600V, 3 conductor cord with 1/2" pre-stripped leads for quick in-field connection. Separate 60", 22AWG 2-wire cord for dimming.

LENS / DISTRIBUTION:

Parabolic lens is available in medium (50° beam) wide (90° beam) and very wide (120° beam) configurations.

OPERATING TEMPERATURE:

-30°C to +45°C

DIMMING:

1 - 10V dimming to 10% is standard. Compatible with most dimming systems.

MOUNTING:

Mounting options include - surface mount bracket, chain hang kit with eye bolt (chain by others) and pendant kit (specify length).

NSF CERTIFIED:

Meets all food equipment NSF/ANSI 2 standards. The NUVOLA SL is suitable for use in food equipment environments.


WEIGHT:

16 lbs. / 7 kg.

WARRANTY:

5 year LED warranty, see website for full warranty

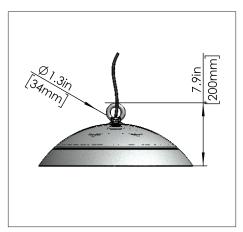
Mounting



NUVOLA SL

To determine which models are DLC listed please visit www.designlights.org

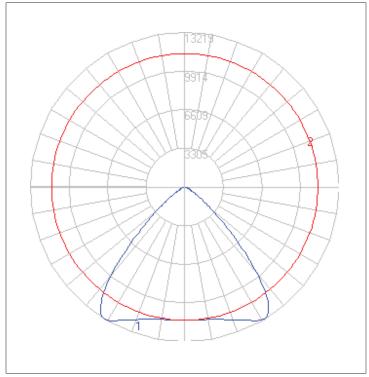
Dimensions





NUV-SL-HT-HO-WT40-WBD

Luminous Intensity Distribution



Tested in accordance with IESNA LM-80-08

Energy Chart

MODEL	EFFICACY	WATTAGE	LUMEN OUTPUT	CRI	L90 HOURS
NUV-SL-HT-VLO-WT40-WBD	134 lm/W	100	12,100	+80	>60,000
NUV-SL-HT-VLO-WT50-WBD	133 lm/W	100	12,400	+80	>60,000
NUV-SL-HT-LO-WT40-WBD	125 lm/W	120	14,800	+80	>60,000
NUV-SL-HT-LO-WT50-WBD	126 lm/W	120	15,200	+80	>60,000
NUV-SL-HT-MO-WT40-WBD	129 lm/W	150	19,100	+80	>60,000
NUV-SL-HT-MO-WT50-WBD	130 lm/W	150	19,900	+80	>60,000
NUV-SL-HT-HO-WT40-WBD	126 lm/W	200	24,400	+80	>60,000
NUV-SL-HT-HO-WT50-WBD	130 lm/W	200	25,400	+80	>60,000

Beghelli 100