PROF41

4" Profilux Series

Complete Unit: LED Square Downlight Trim including the Junction Box and Driver



PROF41-13 (illustrated)













Recessed ultra-thin Air Tight LED trim for insulated ceiling and suitable for wet locations. The thin profile with spring clips allows for quick and easy installation. Ideal for confined spaces.

SPECIFICATIONS

LED

LED Module Epistar 2835 L70 @ 50,000 hours

Color Temperature and lumens:

2700K: 500 lm 3000K: 550 lm 4000K: 600 lm CRI: 90+

Power Factor: >85% Voltage: 120 VAC Power: 10 Watts

CEILING CUTOUT Ø 4-1/4" (108 mm)

MIN ø 4-1/8" (105 mm) / MAX ø 4-1/2" (114 mm)

BEAM Very Wide Flood → 110°

WIRE TYPE 18" FT6 plenum rated with twist-and-lock connector

OPERATING TEMPERATURE

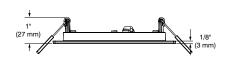
-20°C to 40°C

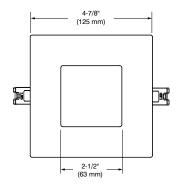
CERTIFICATION

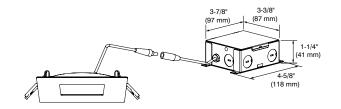
- Certified ETL for wet locations and insulated ceilings (type IC)
- Plenum rated (FT6)
- Certified ASTM E283 Air Tight
- Certified Energy Star®

WARRANTY

5-year warranty







JUNCTION BOX

CONTRASTE

1009, rue du Parc Industriel Lévis (Québec) G6Z 1C5 Canada Tel.: 1-888-839-4624 Fax.: 1-877-839-7057 contrastlighting.com info@contrastlighting.com © 2019 Contrast Lighting M.L. Inc. All rights reserved

Contrast Lighting M.L. Inc. reserves the right to make changes in specifications and/or to discontinue any product at any time without notice or obligation and will not be liable for any consequences resulting from the use of this publication.

PROF41

4" Profilux Series

Complete Unit: LED Square Downlight Trim including the Junction Box and Driver









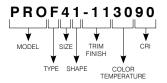




SPECIFICATIONS (CON'T)

TRIM	Thin profile 1-1/8" (28 mm) Matte White (-11), Matte Black (-22) or Satin Nickel (-13) available. Packaged with a plastic protection film on the bottom face to ensure ease of installation.			
MOUNTING	The space required beyond ceiling material is 1-1/2" (38 mm). The maximal thickness of the ceiling is 1" (25 mm). Beyond this thickness, springs will apply less pressure between the trim and the ceiling. The base of the trim will thus have some difficulty to sit flush with the ceiling.			
JUNCTION BOX	10 cubic inches junction box with independent auxiliary connection and keyholes for fixing to the structure. Includes driver with factory assembled triple push-in connectors. Also provided with 1 complimentary 1/2" (13 mm) strain relief connector for non-metallic sheathed cable as well as 2 screws and anchors for fixation.			
DIMMING	Compatible with Electronic Low Voltage (ELV) and Incandescent (TRIAC) dimmers. We invite you to consult frequently our Web site to find our suggested compatible dimmers list: www.contrastlighting.com			
ACCESSORIES	 6' (2 m) and 20' (6 m) cables (see ordering code) Mounting Plates (see ordering code) Goof Rings (see ordering code) 			

CODIFICATION EXAMPLE



ORDERING CODES

MODEL	TYPE	SIZE	SHAPE	TRIM FINISHES	COLOR TEMPERATURES
PRO	F	4	1		
PRO Profilux	F Fixed	4 4 inches	1 Square	-11 Matte White	2790 2,700K (90+ CRI) — 500 lm
				-13 Satin Nickel	3090 3,000K (90+ CRI) — 550 lm
				-22 Matte Black	4090 4,000K (90+ CRI) — 600 Im

PROF41

4" Profilux Series

Complete Unit: LED Square Downlight Trim including the Junction Box and Driver











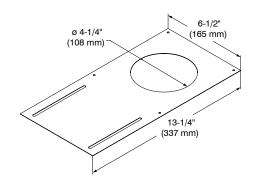


ACCESSORIES

MOUNTING PLATES

Code: P4RN (without bars)
P4RNW-SC (with bars)

P4RN



GOOF RINGS

Code: RS4-11 (Matte White) RS4-13 (Satin Nickel)

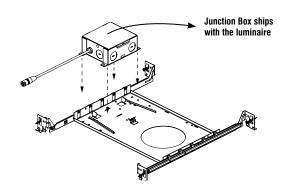
RS4-22 (Matte Black)

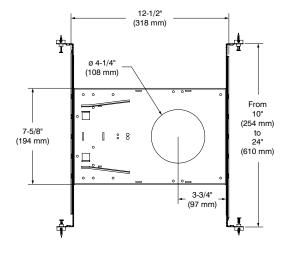
Outside dimensions: 5-1/2" (140 mm) x 5-1/2" (140 mm) Inside diameter: Ø 4-1/4" (108 mm)

CABLES

Code: CBL06-FT6-2TL (6' (2 m)) CBL20-FT6-2TL (20' (6 m))

P4RNW-SC





CONTRASTE

1009, rue du Parc Industriel Lévis (Québec) G6Z 1C5 Canada Tel.: 1-888-839-4624 Fax.: 1-877-839-7057 contrastlighting.com info@contrastlighting.com © 2019 Contrast Lighting M.L. Inc. All rights reserved