PAGE 1/3

PROC40

4" Profilux Series

Complete Unit: LED Round Indirect Lighting Trim including the Junction Box and Driver

Project			
Notes			
Fixture Type			
Dato			

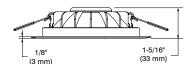


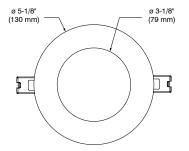
PROC40-11xx (illustrated)

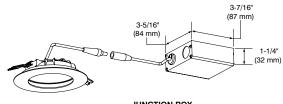
Recessed ultra-thin LED trim for insulated ceiling and suitable for dry locations. The thin profile with spring clips allows for quick and easy installation. Ideal for confined spaces.

SPECIFICATIONS

01 2011 107 (110110					
COLOR TEMPERATURES	3,000K and 4,000K				
CRI	80+				
LED MODULE	Epistar 2835				
VOLTAGE	120 VAC				
POWER	9 Watts				
POWER FACTOR	>85%				
LUMEN OUTPUT	Up to 600 lumens, 67 lm/W				
LIFESPAN	L70 @ 50,000 hours				
TRIM	Thin profile 1-5/16" (33 mm) Matte White (-11) or Brushed Nickel (-12BR) finishes available. Packaged with a plastic protection film on the bottom face to ensure ease of installation.				
BEAM	Very Wide Flood — → 150°				
WIRE TYPE	FT4				
MOUNTING	The space required beyond ceiling material is 1-1/2" (38 mm). The maximal thickness of the ceiling is 1" (25 mm). Beyond this thickness, springs will apply less pressure between the trim and the ceiling. The base of the trim will thus have some difficulty to sit flush with the ceiling.				







JUNCTION BOX

CONTRASTE

1009, rue du Parc Industriel Lévis (Québec) G6Z 1C5 Canada Tel.: 1-888-839-4624 Fax.: 1-877-839-7057 contrastlighting.com info@contrastlighting.com

© 2017 Contrast Lighting M.L. Inc. All rights reserved

Contrast Lighting M.L. Inc. reserves the right to make changes in specifications and/or to discontinue any product at any time without notice or obligation and will not be liable for any consequences resulting from the use of this publication.

PROC40

4" Profilux Series

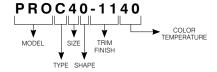
Complete Unit: LED Round Indirect Lighting Trim including the Junction Box and Driver



SPECIFICATIONS (CON'T)

CEILING CUTOUT	ø 4-1/4" (108 mm) MIN ø 4-1/8" (105 mm) / MAX ø 5" (127 mm)
JUNCTION BOX	Junction box with independent auxiliary connection and keyholes for fixing to the structure. Includes driver with factory assembled triple push-in connectors. Also provided with 1 complimentary 1/2" (13 mm) strain relief connector for non-metallic sheathed cable as well as 2 screws and anchors for fixation.
DIMMING	Compatible with Electronic Low Voltage (ELV) and Incandescent (TRIAC) dimmers. We invite you to consult our Web site frequently to find our suggested compatible dimmers list: www.contrastlighting.com
OPTIONS	 6' (2 m) and 20' (6 m) cables (see ordering code) Mounting Plates (see ordering code) Goof Rings (see ordering code)
CERTIFICATION	Certified ETL for dry locations and insulated ceilings (type IC)
WARRANTY	5-year warranty

CODIFICATION EXAMPLE



ORDERING CODES

МС	MODEL TYPE		SIZE		SHAPE		TRIM FINISHES		COLOR TEMPERATURES		
ı	PRO		С		4		0				
PRO	Profilux	С	Indirect Lighting	4	4 inches	0	Round	-11	Matte White	30	3,000K
								-12BR	Brushed Nickel	40	4,000K

PROC40

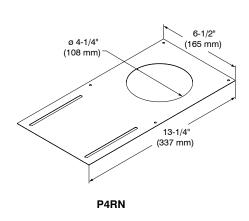
4" Profilux Series

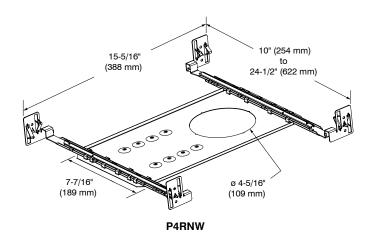
Complete Unit: LED Round Indirect Lighting Trim including the Junction Box and Driver



MOUNTING PLATES OPTION

Code: P4RN (without bars)
P4RNW (with bars)





GOOF RINGS OPTION

Code: RR4-11 (Matte White) RR4-12BR (Brushed Nickel)

Outside diameter: Ø 6-1/8" (156 mm) Inside diameter: Ø 4-1/4" (108 mm)

CABLES OPTION

Code: PRO-CBL6 (6' (2 m)) PRO-CBL20 (20' (6 m))