



Thinline 3.18

T-Grid



Date:	Fixture:
Qty:	Client/ Project:



Thinline 3.18

T-Grid

FEATURES

- · Aluminum housing 3.18" wide
- Recessed T-Grid
- · Lengths: 2', 4', 6', 8'
- Continuous runs available 4', 6', 8' versions
- Polycarbonate frosted lens
- · Louver lens option
- Wall Wash optic available







SPECIFICATIONS

Efficacy:

98 Lm/W

CRI:

+08

Color Temperature: 3000K, 3500K, 4000K, 5000K

Lumen Maintenance:

200,000+ Life Hours (L70)

Voltage:

120/277V | 347V | 480V (option)

Control Options:

0-10V Dimming, DMX, DALI, Wireless

Operating Temperature:

-20°C to +40°C

Mounting Options:

T-Grid

Wiring Options:

Black, White, Grey Flexible Cord, 3 and 5 Conductor Wire

Accessories:

10kV Surge Protection, 0-10 1% Dim to Off Driver

OUTPUT PERFORMANCE

Watts/ft	Delivered Lumens/ft	
2.5	250	
3.5	350	
5	500	
7.5	750	
10	1000	

Custom Output Packages

Step 1: Step 2: Select Model: Select:

2', 4', 6', 8' Watts/ft - Delivered lumens/ft

Sample Output Package: Thinline 8', 10W/ft $\,$ - 1000 Delivered lumens/ft yields: 80W and 8000 Lumens

* Watts per foot available on all lengths

MAX LINEAR FT

Model	Feet
120V	120
240V	240
277V	250
347V	250

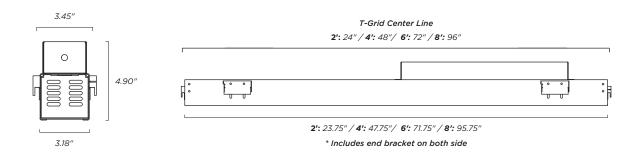
Note: Not all products are qualified on the DLC QPL.

To view our DLC qualified products, please consult the DLC qualified products list at www.designlights.org/qpl.

delviro energy

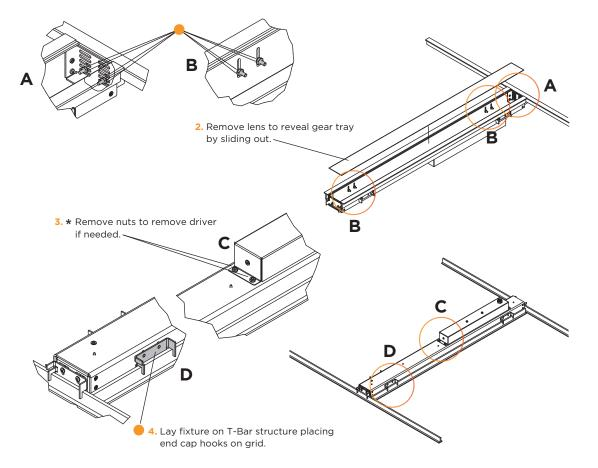


DIMENSIONS



T-GRID INSTALLATION

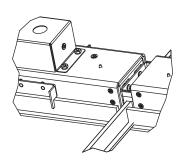
1. Slightly loosen nuts with 6-point wrench, socket, or impact driver (Figure A and B).

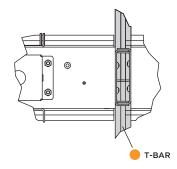


delviro energy



T-GRID INSTALLATION

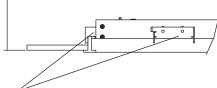




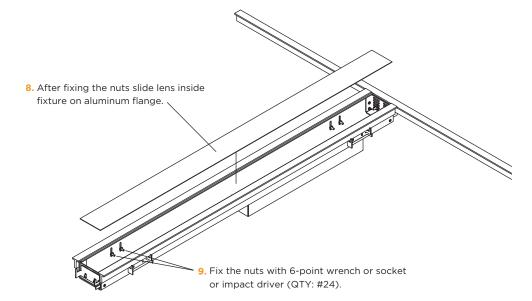
5. Interlock endcap bracket for end to end installation..



6. Keep minimum 7" clearance between grid and ceiling structure.

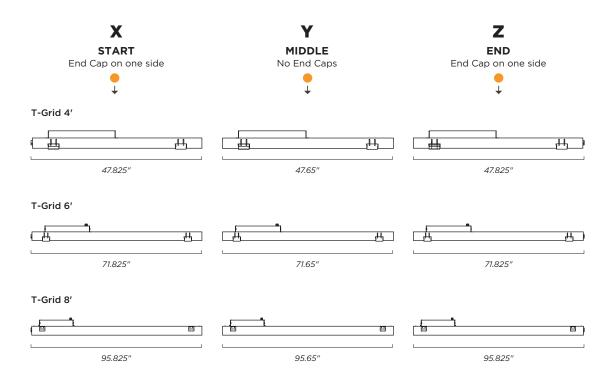


7. Ensure if gear tray sit flush with T- bar profile. If not, please move up or down all bracket.

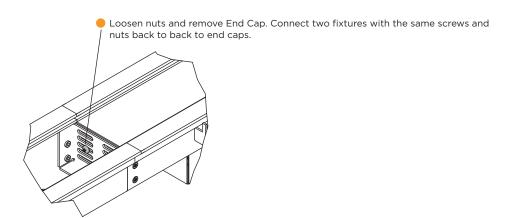




T-GRID CONTINUOUS RUN



T-GRID CONTINUOUS COUPLING





ORDERING GUIDE

MODEL	WATTS/ft	COLOR TEMP	VOLTAGE	LENS	FINISH	MOUNTING
DTL2 DTL4 DTL6 DTL8 DTLCR	2.5 3.5 5 7.5	3K 3000K 35K 3500K 4K 4000K 5K 5000K	U 120/277V H 347V 480V	FR Frosted LV Louver	WH White CU Custom	TG T-Grid
						TG

WIDTH	WIRING		ACCESSO	PRIES	TYPE	CUSTOM LENGTHS (DTLCR)
3.18 3.18"	BFC WFC GFC 3 WIRE 5 WIRE N	Black Flexible Cord White Flexible Cord Grey Flexible Cord 3 Conductor Wire 5 Conductor Wire No Cord	N WC DMX DALI 10kV DIMOFF	None Wireless Controls 10kV Surge Protection 0-10 1% Dim to off Driver	T-GRID T-Grid	Specify Length Must be 2' Increments Greater than 10'
3.18					T-GRID	

NOTE

DTLCR - Continuous Run - Specify Custom Lengths

480V - Please consult factory

CU - Please consult factory

LV - Please consult factory