

## LED COMMERCIAL BRICK LIGHT SL-31-LEDP SERIES GOGREEN

#### **SPECIFICATIONS**

**CONSTRUCTION:** Cast aluminum or brass1 louver brick light with stamped stainless steel surface mounting bracket - no back box required.

#### 3 LENS OPTIONS:

SL-31-LEDP: Standard white acrylic; creates warm 2700K incandescent like color SL-31-LEDP-SB: Sand Blast clear acrylic; creates soft 3000K halogen like color SL-31-LEDP-CL: Clear acrylic; bright halogen 3000K color

**GASKET:** Black neosponge closed cell; .190" thickness

 $\textbf{LIGHT SOURCE}\hbox{:}\ 12v, 8w\ integrated\ LED\ flat\ panel\ with\ external\ driver, warm\ white\ 3000K$ 

630 lumens (3000K) / 680 lumens (5200K)

LIFETIME RATING: 50,000 hours

**SOCKET:** None

DRIVER: 8w output, 12v AC input. Maximum distance from fixture is 18 feet.

For use with magnetic transformers only

**VOLTAGE RANGE:** 9 to 18 volts. Optimum operating range of 10 to 15 volts for consistent performance and brightness.

**WIRING:** Red(+) and Black(-) 18 gauge zip cord from LED panel. Connects to external driver Red(+) and Black(-) 18 gauge zip cord.

Additional 6' 18/2 zip cord supplied for wiring external driver to main cable.

For 25 foot 16/2 fixture lead wire add **-25F** to catalog number.

CONNECTION: FA-05 Quick Connector (not supplied) from LED driver to main cable

(12/2, 10/2 or 8/2 only)

**MOUNTING:** Stainless Steel surface mount bracket; two screws and wall anchors provided; Face plate attaches to bracket with two provided set screws

FINISH: Aluminum - Black texture polyester powder coat; optional finishes available

Brass - Unfinished; optional finishes available

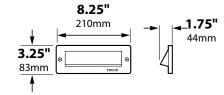
#### CAUTION: MUST BE POWERED BY LOW VOLTAGE AC MAGNETIC TRANSFORMER ONLY

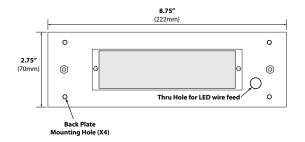
ORDERING INFORMATION											
CATALOG NO.	DESCRIPTION	LAMP	SHIP WEIGHT								
SL-31-LEDPBLT	Cast Aluminum 1 Louver Brick Light	8w Flat Panel LED	3.0 lbs.								
SL-31-LEDPBRS	Cast Brass 1 Louver Brick Light	8w Flat Panel LED	7.0 lbs.								

Lenses are all standard white acrylic; creates warm 2700K incandescent like color Add -SB To Part #: Sand Blast clear acrylic; creates soft 3000K halogen like color Add -CL To Part #: Clear acrylic; bright halogen 3000K color

Add -52 To Part #: 5200K Cool White Flat Panel LED









JOB INFORMATION	
Туре:	Date:
Job Name:	
Cat. No.:	
Lamp(s):	
Specifier:	
Contractor:	
Notes:	
FOCUS INDUSTRIES INC. 25301 COMMERCENTRE DRIVE LAKE FOREST, CA 92630	www.focusindustries.com sales@focusindustries.com (949) 830-1350 • FAX (949) 830-3390


	Black Texture (Standard) -BLT	Antique Verde -ATV	Bronze Texture -BRT	Camel -CAM	White Texture -WTX	Hunter Texture -HTX	Rust -RST	Weathered Iron -WIR	Weathered Brown -WBR	Stucco -STU	Rubbed Verde -RBV	Chrome Powder -CPR		Acid Rust -BAR/CAR	Acid Verde -BAV/CAV	Black Acid Treatment
CLOS LEDD C. CL. ADMAG																

SL-31-LEDP Cut Sheet 121015

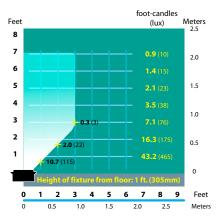
BRASS & COPPER ONLY

# LED COMMERCIAL BRICK LIGHT SL-31-LEDP SERIES GOGREEN

### LIGHTING DISTRIBUTIONS AND PHOTOMETRICS



**SL-31** Half Spread Photometrics



**SL-31** Half Spread Photometrics

Black Texture (Standard)	Antique Verde	Bronze Texture	Camel	White Texture	Hunter Texture	Rust	Weathered Iron	Weathered Brown	Stucco	Rubbed Verde	Chrome Powder	Terra Cotta	Acid Rust	Acid Verde	Black Acid Treatment
-BLT	-ATV	-BRT	-САМ	-WTX	-нтх	-RST	-WIR	-WBR	-STU	-RBV	-CPR	-TRC	-BAR/CAR	-BAV/CAV	-BAT
SL-31-LEDP Cut Sheet 121015												S & COPPER ON	Υ		