



# KT-LED14.5T8-48G-830-DX2 T8 LED LAMP

## DESCRIPTION

14.5W T8 LED | 3000K | > 83 CRI | High-Efficiency | Single- or Double-Ended Wiring

LAMP	TYPE:	Linear
------	-------	--------

BULB TYPE: T8

BASE TYPE: G13 (Medium Bi-Pin)

**WATTAGE:** 14.5W

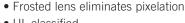
**COLOR TEMPERATURE: 3000K** 

COLOR RENDERING INDEX (CRI): >83

WARRANTY: 5 Years

## **PRODUCT FEATURES**

- Replacement for conventional fluorescent lamp
- Single- or double-ended wiring
- 50,000+ hour lifetime
- Approximately 40% more energy efficient than standard F32T8 lamps
- · Environmentally friendly: No mercury used
- Instant startup



- UL classified
- Operating temperature: -20°C/-4°F to 45°C/113°F
- Integral driver (isolated) eliminates the need for external driver or ballast
- 110+ lumens per watt

## **OPERATING SPECIFICATIONS**

## **ELECTRICAL CHARACTERISTICS**

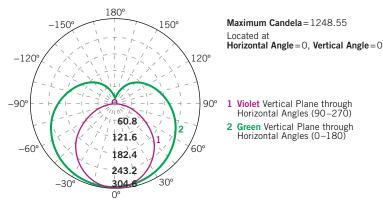
Input Voltage	Power Consumption	Power Factor	Input Current
120-277Vac	14.5W	>0.9	0.15A @ 120V 0.06A @ 277V

Color Temperature (CCT)	3000K
Luminous Flux	1760 lm
Color Rendering Index (CRI)	>83
Efficacy	121 lm/W
Beam Angle	240°
Visible Light Area	325°

## **RATED LIFE**

L70 (Hours) 50.000

POLAR CANDELA DISTRIBUTION





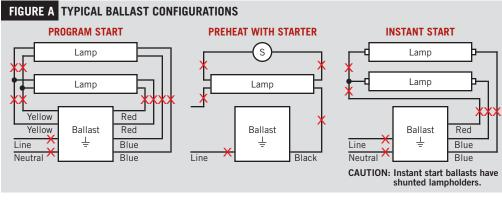


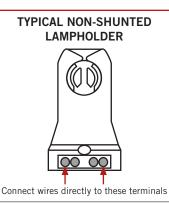


## KT-LED14.5T8-48G-830-DX2 T8 LED LAMP

## SINGLE-ENDED WIRING DIAGRAM

**1.** Cut all existing connections to ballast as shown below and remove ballast. See *Figure A* for typical ballast configurations. **Note: Single-ended wiring requires non-shunted lampholders.** 

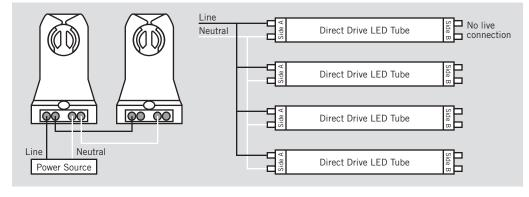




#### CAUTION: FOR SINGLE-ENDED WIRING USE ONLY NON-SHUNTED LAMPHOLDERS.

For Single-ended wiring, do not install product in a fixture with shunted lampholders (found in all fixtures using instant start ballasts). If the current lampholders are shunted, remove them and replace them with non-shunted lampholders. Make new connections directly to terminals as indicated above. Keystone can provide any style replacement lampholders. Call us at 800-464-2680.

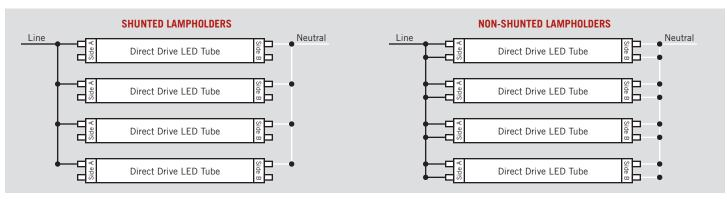
## 2. Rewire fixture as shown below.



## DOUBLE-ENDED WIRING DIAGRAM

- 1. Cut all existing connections to ballast as shown below and remove ballast. See Figure A above for typical ballast configurations.
- 2. Re-wire fixture as shown below. For double-ended wiring, use either shunted or nonshunted lampholders.

NOTE: There should not be any exposed wires at the end of installation.








# KT-LED14.5T8-48G-830-DX2 T8 LED LAMP

## **PHYSICAL CHARACTERISTICS**



### LAMP DIMENSIONS

A (Body Length)	47.15"
B (Illuminated Length)	42.63"
C (Diameter)	1.10"

NOMINAL LENGTH: 48" BASE TYPE: G13 (Medium Bi-Pin)

ORDERING INFORMATION				
ORDER CODE	PACKAGING STYLE	PACK QTY.	ITEM STATUS	
KT-LED14.5T8-48G-830-DX2-CP	Carton Pack (Egg Crate Packaging)	25	Quick Ship	

## CATALOG NUMBER BREAKDOWN

# KT-LED14.5T8-48G-830-DX2-CP

- **1** Keystone Technologies
- 2 LED Lamp
- 3 Wattage
- 4 Lamp Type
- **5** Nominal Length (Inches)
- 6 Glass Construction
- 7 800 Series
- 8 Color Temperature
- 9 Single- or Double-Ended Wiring
- **10** Packaging Style