# LUMALUX PLUS® XL ECO®

Double the Life, Non-Cycling, Hot Restrike, Lead-Free and Reduced Mercury High Pressure Sodium Lamps



The 80,000 hour eXtended Life SYLVANIA LUMALUX PLUS XL ECO lamps combine the non-cycling technology of the LUMALUX PLUS ECO lamps with the hot restrike technology of the LUMALUX Standby lamps into one lamp with double the life. The PLUS XL leads the industry with a rated life of 80,000 hours. The extra long life provides up to 20 years of reduced maintenance cost by simply replacing the current HPS¹ lamp with the PLUS XL. These lamps are constructed with a lead-free base and are TCLP compliant.

The PLUS XL combines two key features, the non-cycling feature of the PLUS lamp and the instant hot restrike of the standby lamp. The non-cycling means the lamp remains OFF at end of life minimizing unnecessary trips to the pole and allows for earlier outage detection. The instant restrike provides instant illumination after a power interruption. These lamps are ideal for applications where lighting is critical and safety is a concern.

1. Same ANSI code

#### **Key Features & Benefits**

- Average rated lamp life is 80,000 hours
  - 85% survival at 48.000 hours
  - 50% survival at 80.000 hours
- Combined technology of PLUS and STANDBY for non-cycling and instant — Passes Federal TCLP test. Lead-free hot restrike
- 3 times the life of standard HPS
- 100% longer life than comparable HPS PLUS and Standby lamps
- Instant hot restrike after power interruption
- Non-cycling lamps mean quicker identification of outages, fewer repeat trips and provides less stress to the igniter\*

- Lamp design eliminates voltage rise (standard high pressure sodium lamps may exhibit voltage rise of 30 to 60 Volts)
- High efficacy
- and up to 90% less mercury than standard HPS lamps
- Lead-free base allows a higher maximum base temperature of 250°C; 40°C higher than ANSI specification
- Direct replacements for HPS standard, PLUS and STANDBY; operates on ballasts of same wattage

\*Less stress compared to the igniter continuously restarting a cycling lamp.

ECOLOGIC® is a comprehensive program focused on addressing environmental issues at all stages of lamp life.



#### **Product Offering**

Watts		Base	<b>Bulb Finish</b>
50 70 100 150	200, 250, 310 and 400	Modul	Clear

#### **Application Information**

## **Applications**

- Manufacturing facilities
- Parking lots and garages
- Prisons/Security
- Street and roadway lighting
- Tunnels
- Warehouses

### **Fixtures**

- High bay
- Low bay
- Parking lot
- Roadway fixture-Cobra head
- Wall mount

#### **System Maintenance Benefits**

- 1. Three times the rated life of standard high pressure sodium lamps, reducing maintenance costs
- 2. Easier identification of lamp outages
- 3. Eliminates repeat trips due to lamp cycling, saving the cost of additional service trips



## **Specification Data**

Catalog #	Туре
Project	
Comments	
Prepared by	

# **Lamp Comparison**

				System		Maintenance	Cost to
System	System	Initial System	Mean System	Efficacy	Rated	Schedule	Replace
Description	Wattage	Lumens	Lumens	(LPW)	Life (hrs)	(Trip to Pole)	a Lamp
LU50/PLUS/XL/EC0	50W	3,850	3,075	77	80,000	1x	\$100
LU70/PLUS/XL/EC0	70W	6,200	4,950	89	80,000	1x	\$100
LU70/EC0	70W	6,300	5,500	90	24,000	3.3x	\$330
LU70/SBY	70W	6,050	4,950	86	40,000	2x	\$200
LU70/PLUS/EC0	70W	6,300	5,020	90	40,000	2x	\$200
LU100/PLUS/XL/ECO	100W	9,800	7,800	98	80,000	1x	\$100
LU100/ECO	100W	9,500	7,150	95	24,000	3.3x	\$330
LU100/SBY	100W	9,500	7,150	95	40,000	2x	\$200
LU100/PLUS/ECO	100W	10,000	7,940	100	40,000	2x	\$200
LU150/PLUS/XL/ECO	150W	15,200	12,150	101	80,000	1x	\$100
LU150/55/ECO	150W	16,000	12,230	107	24,000	3.3x	\$330
LU150/55/SBY	150W	16,000	12,100	107	40,000	2x	\$200
LU150/55/PLUS/ECO	150W	16,000	14,010	107	40,000	2x	\$200
LU200/PLUS/XL/ECO	200W	21,500	19,350	108	80,000	1x	\$100
LU200/EC0	200W	22,000	19,600	110	24,000	3.3x	\$330
LU200/SBY	200W	21,500	18,000	108	40,000	2x	\$200
LU200/PLUS/EC0	200W	22,000	19,030	110	40,000	2x	\$200
LU250/PLUS/XL/ECO	250W	27,500	23,200	110	80,000	1x	\$100
LU250/EC0	250W	29,000	24,700	116	24,000	3.3x	\$330
LU250/SBY	250W	27,500	23,200	110	40,000	2x	\$200
LU250/PLUS/ECO	250W	29,000	26,200	116	40,000	2x	\$200
LU310/PLUS/XL/EC0	310W	35,500	32,700	115	80,000	1x	\$100
LU400/PLUS/XL/ECO	400W	49,000	39,200	123	80,000	1x	\$100
LU400/ECO	400W	50,000	40,300	125	24,000	3.3x	\$330
LU400/SBY	400W	50,000	40,000	125	40,000	2x	\$200
LU400/PLUS/EC0	400W	50,000	42,700	125	40,000	2x	\$200

# **Ordering Information**

Item	Ordering			ANSI Spec.	Avg. Rated	Initial	Mean		
Number	Abbreviation <sup>1</sup>	Bulb	Base	Number	Life <sup>2</sup> (hrs)	Lumens	Lumens <sup>3</sup>	CCT	CRI
67698*	LU50/PLUS/XL/EC0	ED23.5	E39	S68	80,000	3,850	3,075	1900K	22
67699	LU70/PLUS/XL/EC0	ED23.5	E39	S62	80,000	6,200	4,950	1900K	22
67800	LU100/PLUS/XL/EC0	ED23.5	E39	S54	80,000	9,800	7,800	2100K	22
67801	LU150/PLUS/XL/ECO	ED23.5	E39	S55	80,000	15,200	12,150	2100K	22
67808	LU200/PLUS/XL/EC0	T14.5	E39	S66	80,000	21,500	19,350	2100K	22
67809	LU250/PLUS/XL/EC0	T14.5	E39	S50	80,000	27,500	23,200	2100K	22
67810*	LU310/PLUS/XL/EC0	T14.5	E39	S67	80,000	35,500	32,700	2100K	22
67811	LU400/PLUS/XL/ECO	T14.5	E39	S51	80,000	49,000	39,200	2100K	22

<sup>\*</sup> Contact your local LEDVANCE sales representative for availability.

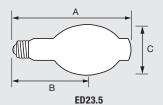
# **Ordering Guide**

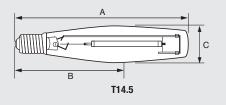
LU	100	1	PLUS	1	XL	1	ECO
LUMALUX®	Wattage:		Non-Cycling		EXtended Life		ECOLOGIC®
High Pressure	50, 70, 100, 150, 200,						(Passes TCLP)
	250, 310 and 400 watts						

TCLP claims based on SYLVANIA's TCLP test protocol. Some states and localities have lower limits than the Federal TCLP standard and have different disposal regulations for mercury containing lamps.
 Data available upon request.
 Average rated life based on 11 hours per start.
 Mean lumens are measured on ANSI reference circuits at rated wattage and 50% of average rated life.

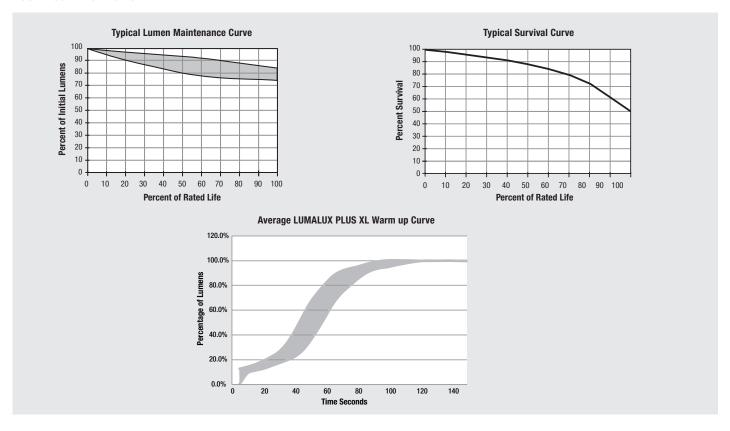
## **Lamp Dimensions**

Bulb Shape	(A) MOL	(B) LCL	(C) Bulb Diameter
ED23.5	7.75"	5.0"	2.94"
T14.5	9.76 (248)"	5.75"	1.83"





## **Technical Information**



## **Sample Specification**

Lamp(s) shall be (a) LUMALUX PLUS®/XL/ECO® non-cycling, high pressure sodium lamp(s) and shall contain up to 90% less mercury than a standard high-pressure sodium lamp. Lamp(s) shall include a lead-free base, shall pass the existing Federal TCLP limits and be rated for 80,000 hours life. Lamp(s) shall be a direct retrofit on existing ANSI designated ballasts of same wattage of standard high-pressure sodium lamps and shall meet existing ANSI specifications for those corresponding wattages. Due to a gap in the tolerances between the ANSI lamp specification and the ANSI ballast/igniter specification, the Cooper 220C1/3G11 (G11) igniter is not compatible with LUMALUX PLUS XL lamps. For more information please contact your LEDVANCE representative.

LEDVANCE LLC 200 Ballardvale Street Wilmington, MA 01887 USA Phone 1-800-LIGHTBULB (1-800-544-4828) www.sylvania.com

SYLVANIA and LEDVANCE are registered trademarks.

All other trademarks are those of their respective owners.

Licensee of product trademark SYLVANIA in general lighting.

Specifications subject to change without notice.





