## NM4-RDC

4" M4 Round LED Recessed Downlight

Source: 15W LED 1100lm

# Type Project Catalog No. Notes

## PRODUCT DESCRIPTION

4" M4 Round LED downlight are ideal for remodel or new constructions in residential and light commercial applications. IC Air-Tight rated luminaires require no housing, making installation easy.

#### **FEATURES**

- · No housing required IC Air-Tight rated
- Easy installation for remodel or new construction applications
- · Square trim available for an alternative appearance
- · Quick disconnect allows for extended lengths
- · 2700K or 3000K @ 90+ CRI
- · Triac or ELV dimming
- 5-year limited warranty
- · ENERGY STAR certified
- · cETLus Listed for Wet Locations

#### **SPECIFICATION**

**Construction:** Die-cast aluminum trims available in matte black or matte powder white finish. Optional field changeable square trim is available.

Air Flow Restriction: Luminaire has factory installed gasket to restrict airflow from room into ceiling plenum to <2CFM (cubic feet per minute) in accordance with ASTM-283 Air-Tight requirements.

**Clearance:** IC rated luminaires are rated for direct contact with insulation (not spray foam insulation), no minimum clearance is required.

**Junction Box:** Prewired junction box includes quick connect to LED fixtures for ease of installation. Junction box includes four  $\frac{1}{2}$ " trade size knockouts and snap on cover with 7" quick connect wire. Luminaire includes  $6\frac{1}{2}$ " quick connect wire.

**Mounting:** No housing is required, two tensions steel spring clips secure luminaire to ceiling. Accommodates ceiling thickness up to  $3\sqrt[4]{\cdot}$ . New construction frame-in available, see mounting accessories.

## **ELECTRICAL**

Input Voltage: 120V

Lumens / Wattage: 1100lm / 15W Color Temperature: 2700K or 3000K Color Rendering Index: 90+CRI Beam Spread: 37° Narrow Flood

**Operating Temp.:** 0°C to 25°C ambient temperature

**Lifetime:** 50,000 hours @ L70

**Dimming:** Dimmable down to 10% with Triac or ELV <u>Click Here</u> or check complete dimmer list at www.NoraLighting.com in the "Compatibility" page under

"Resources" tab

## **OPTIONAL TRIM ACCESSORIES**

NM4-SDT: Square Baffle Trim for NM4-RDC, Black or White

#### **OPTIONAL MOUNTING ACCESSORIES**

NF-R375: New Construction Frame-In
NM2-EW-4: 4' Quick Connect Linkable Extension Cable
NM2-EW-10: 10' Quick Connect Linkable Extension Cable

#### **LABELS AND LISTINGS**

- · cETLus Listed for Wet Locations
- ENERGY STAR certified
- · 5-Year Limited Warranty
- · FCC compliant
- Certified to the high efficacy requirements of California Title 24 JA8-2022











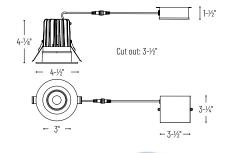




Performance Data			
Part Number Lumens CCT			
NM4-RDC27BB	1027lm	2700K	
NM4-RDC27MPW	1086lm	2700K	
NM4-RDC30BB	1086lm	3000K	
NM4-RDC30MPW	1177lm	3000K	

## PRODUCT IMAGES AND DIMENSIONS







NM4-SDT Square Baffle Trim

# 4" M4 Round LED Recessed Downlight

Trim Type	Color Temperature / CRI	Finish
NM4-RDC = 4" Round Downlight	<b>27</b> = 2700K / 90 CRI	BB = Matte Black
	<b>30</b> = 3000K / 90 CRI	<b>MPW</b> = Matte Powder White

## **NM4-RDC Trim Accessories**

Accessory Type	FINISN
NM4-SDT = Square Baffle Trim	B = Matte Black MPW = Matte Powder White

# **Optional Mounting Accessories**

Accessory Type

NF-R375 = New Construction Frame-In Plate
NM2-EW-4 = 4' Quick Connect Extension Cable
NM2-EW-10 = 10' Quick Connect Extension Cable

Example: NM4-RDC30MPW = 4" M4 Round LED Recessed Downlight, 1100lm / 15W, 3000K / 90 CRI, Matte Powder White



# NM4-RDC

# 4" M4 Round LED Recessed Downlight Accessories

Type
Project
Catalog No.
Notes



Square Trim for NM4-RDC

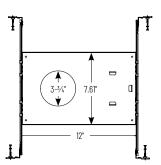
NM4-SDTB Matte Black
NM4-SDTMPW Matte Powder White
Converts the round trim included with
NM4-RDC downlight into a square trim



New Construction Frame-In

## NF-R375

For new construction pre-wiring and easier layout planning.





Quick Connect Extension Linkable Cables

NM2-EW-4 NM2-EW-10

4' Cable 10' Cable

Use to extend the length between luminaire and driver enclosure. Can be connected together to create custom lengths. Maximum length between luminaire and driver is 40'.



# **PHOTOMETRICS**

# NM4-RDC

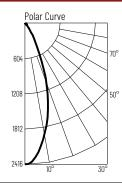
4" M4 Round LED Recessed Downlight

Туре	
Project	
Catalog No.	
Notes	

# **Test Information**

Test Number: NTR1853R1 Part Number: NM4-RDC27MPW Beam Spread: 36° Narrow Flood Lumens: 1086lm

Wattage: 14.33W Efficacy: 76lpw CCT / CRI: 2700K / 90 CRI Spacing Criteria (0°-180°): 0.60 Spacing Criteria (90°-270°): 0.58



Illuminance	at	а	Distance

mammanoo at a biotanoo		
Distance from Luminaire	FC at Nadir	Beam Diameter
4'	151fc	2'-7"
6'	67.1fc	3'-11"
8'	37.8fc	5'-2"
10'	24.2fc	6'-6"
12'	16.8fc	7'-10"

## Zonal Lumen Summary

,		
Zone	Lumens	% Luminaire
0-30	884	81.4
0-40	988	90.9
0-60	1061	97.7
0-90	1086	100
90-180	0	0
0-180	1086	100

# Candela Table

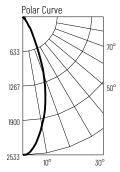
Vertical Angles	Candela
0	2416
5	2227
15	1481
25	596
35	163
45	48

# **Test Information**

Test Number: NTR1855R1 Part Number: NM4-RDC30MPW Beam Spread: 37° Narrow Flood

Lumens: 1177lm Wattage: 14.41W Efficacy: 82lpw

CCT / CRI: 3000K / 90 CRI Spacing Criteria (0°-180°): 0.62 Spacing Criteria (90°-270°): 0.6



## Illuminance at a Distance

Distance from Luminaire	FC at Nadir	Beam Diameter
4'	158fc	2'-8"
6'	70.4fc	4'
8'	39.6fc	5'-5"
10'	25.3fc	6'-8"
12'	17.6fc	8'-1"

## Zonal Lumen Summary

Zone	Lumens	% Luminaire
0-30	954	81
0-40	1068	90.8
0-60	1149	97.6
0-90	1177	100
90-180	0	0
0-180	1177	100

## Candela Table

Vertical Angles	Candela
0	2533
5	2386
15	1610
25	660
35	187
45	52

## Finish Multiplier

Finish: Black (x0.93), Matte Powder White (x1.0)

