NOZ2-81TWTW-MPW

8" Quartz LED Downlight with Selectable Lumens & Selectable CCT

Source: 15W to 25W LED 1650lm to 2700lm

Type Project Catalog No. Notes

PRODUCT DESCRIPTION

Quartz Series series is an architectural and commercial grade LED high lumen downlight. Each luminaire includes two tunable switches; Selectable Lumens allows the end user to determine the wattage input & Selectable CCT changes the color temperature appearance. Reflectors include two tension steel spring clips, which allow the luminaires to install without any frame-in or housing for an easy installation.

FEATURES

- Can-less installation (No frame-in or housing required)
- · Easy installation for retrofit, remodel or new construction applications
- Selectable Lumen switch changes output from 1650lm to 2700lm
- Selectable CCT switch changes color temperature from 3000K / 3500K / 4000K
- Field changeable reflector allows for easy customization
- 120-277V input and 0-10V dimming
- 5-year limited warranty
- **ENERGY STAR certified**
- cULus Listed for Wet Locations

SPECIFICATION

Reflector: Aluminum spun reflector with deep set diffused lens for excellent visual comfort while providing high lumen output. Each reflector comes standard with matte powder white finish, optional snap-in reflectors are available and field changeable.

Tunable Switches: Each luminaire includes two switches on the top of the driver enclosure. Selectable Lumen switch changes the lumen output and wattage. Seletable CCT switch changes the color temperature.

Clearance: "IC" Insulated ceiling housings are direct contact rated. Not to be used in direct contact with spray foam

Mounting: No housing is required, two tensions steel spring clips accommodate ceiling thickness from ½" to 1-½". New construction can be ordered separately (NOZ-8R-F). An oversize ring (NOZ-80R-MPW) can be used to cover ceiling cut-outs up to

ELECTRICAL

Input Voltage: 120-277V

Lumens / Wattage: Selectable Lumens: 1650lm / 15W, 2200lm / 20W and 2700lm / 25W (Note: Preset to 25W)

Beam Spread: 91° Wide Flood

Color Temperature: Selectable CCT: 3000K / 3500K / 4000K (Note: Preset to 3000K)

Color Rendering Index: 90+CRI Operating Temperature: $0^{\circ}C - 40^{\circ}C$ **Lifetime:** 72,000 hours @ L70

Dimming: Dimmable down to 10% with 0-10V dimmer

Click Here or check complete dimmer list at www.NoraLighting.com in the "Compatibility" page under "Resources" tab

Emergency: Luminaire is compatible with NEPK-20LEDUNY (ordered separately). Battery operates luminaire at 20W for 90 minute emergency operation with a fully charged battery.

LABELS AND LISTINGS

- cETLus Listed for Wet Locations
- cETLus classified for retrofit installations
- **ENERGY STAR certified**
- 5-Year Limited Warranty
- FCC compliant
- Certified to the high efficacy requirements of California Title 24 JA8-2022





















Performance Data CCT 15W 20W 25W 3000K 1593lm 2060lm 2422Im 3500K 1664lm 2202lm 2645lm 4000K 1575lm 2012lm 2447lm Delivered lumens will vary depending on finish

PRODUCT IMAGES AND DIMENSIONS

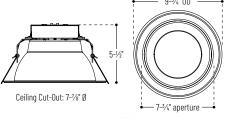




Three position sliding switch 1650lm / 2200lm / 2700lm

Three position sliding switch 3000K / 3500K / 4000K







NOZ2-81TWTW-MPW / NOZ-81REFLC

8" Quartz with Specular Clear Reflector Insert



NOZ2-81TWTW-MPW / NOZ-81REFLD

8" Quartz with Diffused Clear Reflector Insert



NOZ2-81TWTW-MPW / NOZ-81REFLHZ

8" Quartz with Haze Reflector Insert

8" Quartz LED Downlight with Selectable Lumens & Selectable CCT

Aperture NOZ2-81 = 8" Quartz Lumens / Wattage / Color Temperature TWTW = 1650lm / 2200lm / 2700lm

Reflector / Flange Finish

3000K / 3500K / 4000K

-MPW = Matte Powder White

Description

Optional Accessories

NQZ-80R-MPW = 8" Oversize Ring, Matte Powder White

NQZ-8R-F = 8" New Construction Frame-In

NOZ-81REFLC = 8" Specular Clear Snap-in Reflector Insert

NQZ-81REFLD = 8" Diffused Clear Snap-in Reflector Insert NQZ-81REFLHZ = 8" Haze Snap-in Reflector Insert

NEPK-20LEDUNV = 20W Emergency Battery w/Remote Test Switch

Example: NQZ2-81TWTW-MPW = 8" Quartz LED Downlight with Selectable Lumens & Selectable CCT, Matte Powder White



NQZ2-81TWTW-MPW

8" Quartz LED Downlight Accessories

Туре	
Project	
Catalog No.	
Notes	



Oversize Ring

NQZ-80R-MPW

Oversize ring covers ceiling cut-outs up to 10"



New Construction Frame-In Kit

NQZ-8R-F

For new construction pre-wiring and easier layout planning.



Specular Clear Reflector Insert

NQZ-81REFLC

Snap-in reflector is field changeable and fits over 8" Quartz downlight.



Diffused Clear Reflector Insert

NQZ-81REFLD

Snap-in reflector is field changeable and fits over 8" Quartz downlight.



Haze Reflector Insert

NQZ-81REFLHZ

Snap-in reflector is field changeable and fits over 8" Quartz downlight.



20W Emergency Battery with Remote Test Switch

NEPK-20LEDUNV

120-277V 20W emergency battery operates luminaire for 90 minute emergency operation with a fully charged battery. Requires 24 hours to for full charge.



PHOTOMETRICS

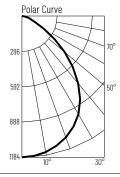
8" Quartz LED Downlight with Selectable Lumens & Selectable CCT

Type
Project
Catalog No.
Notes

Test Information

Test Number: NTR1967R2 Part Number: NQ72-81TWTW-MPW Beam Spread: 91° Wide Flood Lumens: 2422Im

Wattage: 25.5W Efficacy: 95lpw CCT / CRI: 3000K / 90 CRI Spacing Criteria (0°-180°): 1.2 Spacing Criteria (90°-270°): 1.2



Illuminance	at a	Distance

mammanoo at a biotanoo		
Distance from Luminaire	FC at Nadir	Beam Diameter
10'	11.8fc	20'-5"
12'	8.2fc	24'-6"
14'	6fc	28'-5"
16'	4.6fc	32'-6"
18'	3.7fc	36'-8"

Zonal Lumen Summary

,		
Zone	Lumens	% Luminaire
0-30	747	30.8
0-40	1219	50.3
0-60	2165	89.4
0-90	2422	100
90-180	0	0
0-180	2422	100

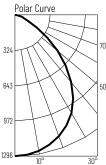
Candela Table

Calluela Lable		
Vertical Angles	Candela	
0	1184	
5	1178	
15	1127	
25	1026	
35	855	
45	607	

Test Information

Test Number: NTR1968R2 Part Number: NQZ2-81TWTW-MPW Beam Spread: 91° Wide Flood Lumens: 2645lm

Wattage: 24.34W Efficacy: 1091pw CCT / CRI: 3500K / 90 CRI Spacing Criteria (0°-180°): 1.2 Spacing Criteria (90°-270°): 1.2



Illuminance at a Distance

Distance from Luminaire	FC at Nadir	Beam Diameter
10'	13fc	20'-4"
12'	9fc	24'-4"
14'	6.6fc	28'-5"
16'	5.1fc	32'-6"
18'	4fc	36'-6"

Zonal Lumen Summary

Zone	Lumens	% Luminaire
0-30	983	37.2
0-40	1563	59.1
0-60	2398	90.7
0-90	2645	100
90-180	0	0
0-180	2645	100


Candela Table

Vertical Angles	Candela
0	1296
5	1288
15	1233
25	1122
35	934
45	660

Test Information

Test Number: NTR1969R2 Part Number: NQZ2-81TWTW-MPW Beam Spread: 91° Wide Flood Lumens: 2447Im

Wattage: 25.02W Efficacy: 98lpw CCT / CRI: 4000K / 90 CRI Spacing Criteria (0°-180°): 1.2 Spacing Criteria (90°-270°): 1.2



Illuminance at a Distance

Distance from Luminaire	FC at Nadir	Beam Diameter
10'	12fc	20'-4"
12'	8.3fc	24'-4"
14'	6.1fc	28'-5"
16'	4.7fc	32'-5"
18'	3.7fc	36'-6"

Zonal Lumen Summary

Zone	Lumens	% Luminaire
0-30	908	37.1
0-40	1443	59
0-60	2216	90.6
0-90	2447	100
90-180	0	0
0-180	2447	100

Candela Table

Vertical Angles	Candela
0	1196
5	1190
15	1140
25	1038
35	865
45	608

Lumen Output Multipliers

Wattage: 15W (0.64), 20W (0.84)

