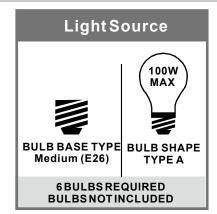


Installation Guide For Style BRT3525GK and BRT5025GK

Tools Required



Fixture Height Adjustable 28.5" to 124.5"

△ Warnings and Cautions

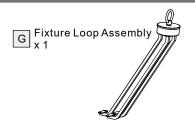
Turn off the electricity at the circuit breaker before installation. Consult a licensed electrician if in doubt about installation.

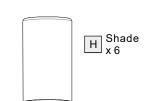
Turn off power to the fixture and allow the bulbs to cool before replacing.

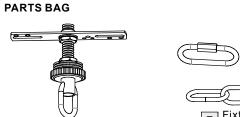
Package Contents

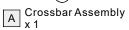
Preparation: Identify and inspect all parts before beginning the installation.

Missing or damaged parts? Contact your original place of purchase.



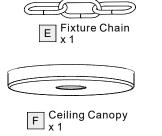












D

Quick Link

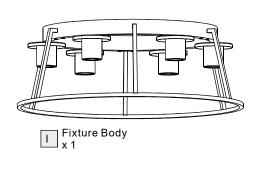
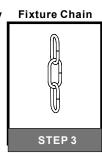
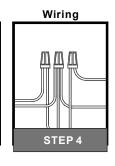


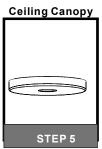
Table of Contents



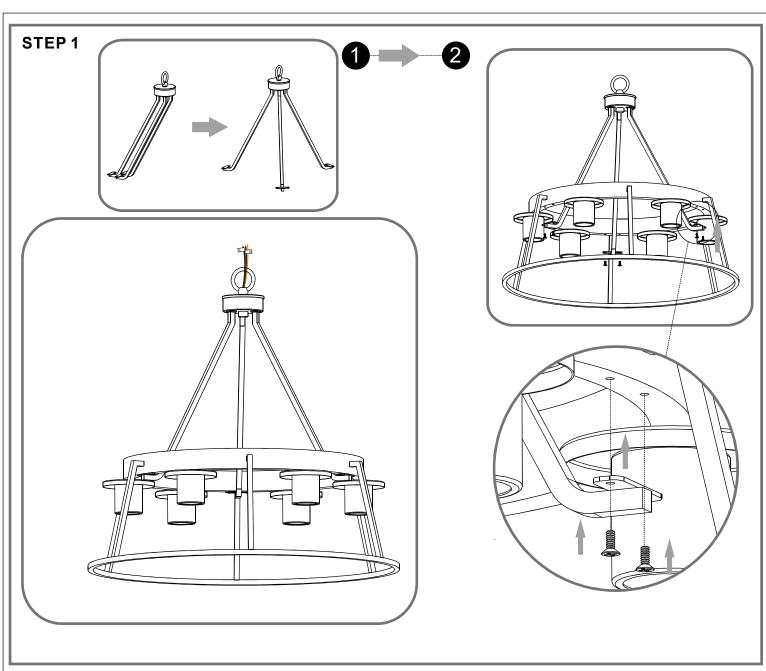


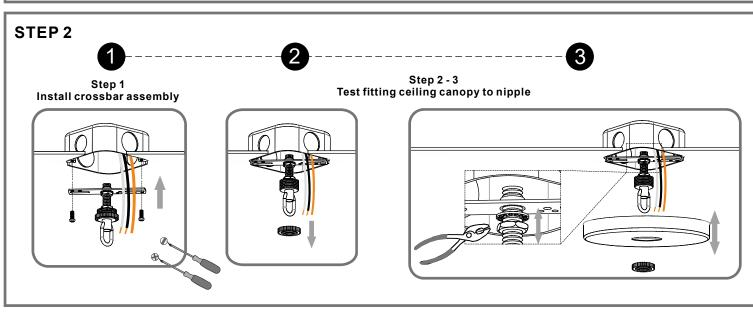












©2023 QuoizelInc.

visit us on-line at www.quoizel.com

