# **INSTALLATION GUIDE FOR PCKAY8522AB,** PCKAY8522MBK, PCKAY8528AB and PCKAY8528MBK

# SAFETY INFORMATION

Please read and understand this entire manual before attempting to assemble, install or operate the product.

WARNING

- RISK OF ELECTRIC SHOCK Before beginning installation, turn off electricity at the circuit breaker box or the main fuse box.
- CAUTION
- For your safety, read instructions completely before beginning installation.
- If in doubt about electrical installation, consult a licensed electrician.
- **TOOLS REQUIRED**



| R |  |
|---|--|
|   |  |

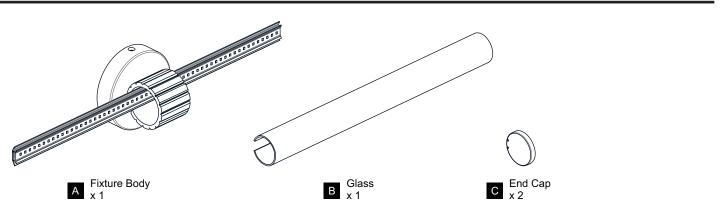
|         | -            |         |
|---------|--------------|---------|
| Ratings | 120Vac, 60Hz |         |
|         | Model No.    | Wattage |
|         | PCKAY8522AB  | 23W     |
|         | PCKAY8522MBK | 23W     |
|         | PCKAY8528AB  | 30W     |
|         | PCKAY8528MBK | 30W     |

#### **CARE AND MAINTENANCE**

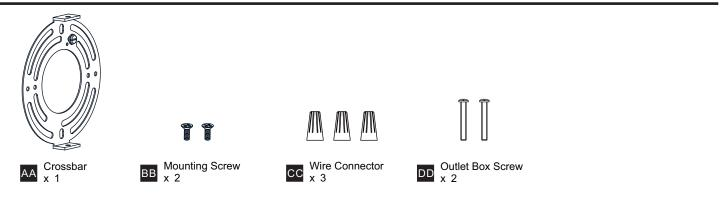
Wipe clean using soft, dry cloth or static duster. Always avoid using harsh chemicals and abrasives to clean fixture as they may damage • the finish.

If you need further assistance call Quoizel Customer Care at 1-800-645-3184 (9:00am - 5:00pm EST), or visit us on-line at www.quoizel.com.

### **PACKAGE CONTENTS**

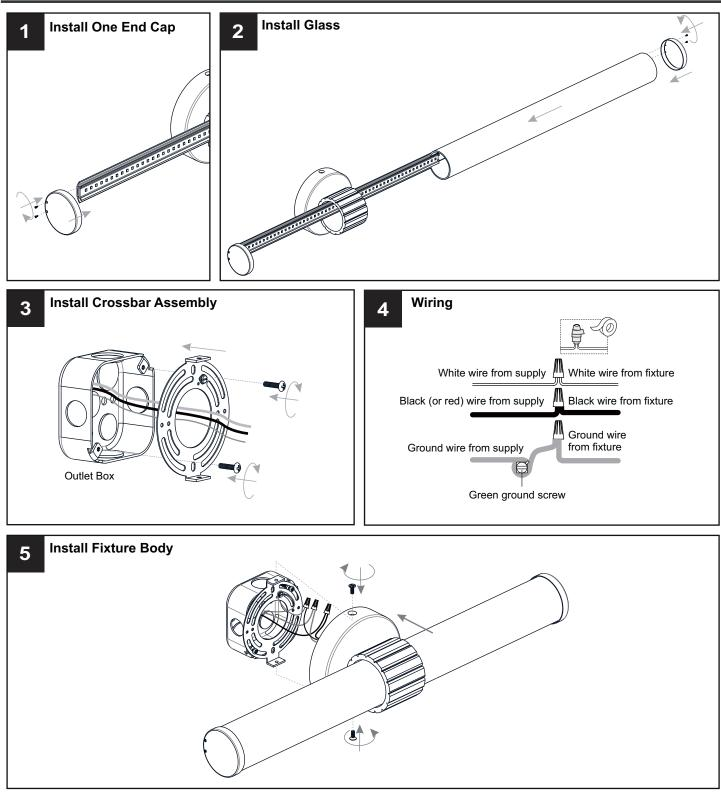


#### **MOUNTING HARDWARE**



Released Date: 2023-09-08

## INSTALLATION



Your installation is now complete! Restore electricity and save this sheet for future reference.