SORAA VIVIO



MR16 GU10 9W 120

Output	465 - 490 lumen
Beam Angle	25°, 36°, 60°
Color Temperature	2700K, 3000K
Color Metrics	CIE Metrics: CRI 95, R9 95 TM30 Metrics: Rf 90, Rg 100 Whiteness Index: Rw 100
Applications	Hotels & Hospitality Galleries & Museums High-End Retail

















SORAA VIVID™

Soraa VIVID lamps offer beautiful and accurate color and white rendering across the entire visible spectrum, mimicking the natural range of sunlight to deliver unmatched quality of light for color critical applications.

POINT SOURCE OPTICS™

Point Source Optics deliver exceptional beam quality with crisp shadows, perfect uniformity and precisely controlled beam distributions from 25° to 60°.

SORAA VIVID COLOR™

Soraa VIVID lamps utilize full spectrum light to provide industry-leading color rendition of CRI/95, R9/95, Rf/90, Rg/100 for precise color reproduction.

SORAA NATURAL WHITE™

Soraa VIVID lamps are engineered to deliver outstanding whiteness rendering for true-to-life whites, which matches or exceeds incandescent sources at 2700K and 3000K.

ENERGY EFFICIENCY

85% more energy efficient than standard halogen lamps, with typical payback of one year or less.

THERMAL COMPATIBILITY

Not suitable for enclosed, lensed, baffled, or recessed fixtures. Designed to safely turn down in high temperature environments to protect LED and components

ELECTRICAL COMPATIBILITY

Works with trailing edge and leading edge phase cut dimmers. Check individual lamp website pages for compatibility data. For more information visit: www.soraa.com.

INTENDED USE & LOCATION RATING

Intended for use in MR16 GU10 compatible track lighting and other indoor applications. Suitable for damp locations, not rated for use in wet locations

LIFETIME & WARRANTY

Rated lifetime to L70: 35,000hrs Warranty: 3yrs or 25,000hrs whichever comes first

For warranty information visit: www.soraa.com/resources/legal





RoHS (C)



GENERAL SPECIFICATIONS

Form Factor **Operating Temperature** Width: 49.9mm (1.96") Minimum: -40°C (ambient) Height: 53.5mm (2.10") Typical: 90°C - 95°C (base)

Weight: 61g Maximum: 100°C (base) **Electrical**

Wattage: 9W

Power factor: 0.93

Voltage: 120V +/- 12V Frequency: 50/60Hz

Dimming

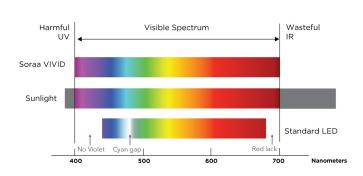
Please reference our compatibility chart for dimmer and transformer

information.

DIMENSIONS

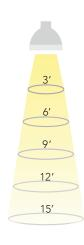
49.9mm (1.96") 53.5mm (2.10") Base Temperature Measured Here

COLOR RENDERING



25 DEGREE BEAM

Beam Dia at 50% CBCP (ft)	Field Dia at 10% CBCP (ft)	Foot-candles (% of CBCP)
1.3	2.1	11.1%
2.7	4.1	2.8%
4.0	6.2	1.2%
5.3	8.3	0.7%
6.7	10.3	0.4%

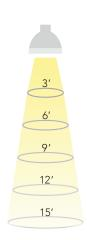


36 DEGREE BEAM

Beam Dia at 50% CBCP (ft)	Field Dia at 10% CBCP (ft)	Foot-candles (% of CBCP)
1.9	3.1	11.1%
3.9	6.1	2.8%
5.8	9.2	1.2%
7.8	12.2	0.7%
9.7	15.3	0.4%

60 DEGREE BEAM

Beam Dia at 50% CBCP (ft)	Field Dia at 10% CBCP (ft)	Foot-candles (% of CBCP)
3.5	5.4	11.1%
6.9	10.8	2.8%
10.4	16.2	1.2%
13.9	21.6	0.7%
17.3	27.0	0.4%

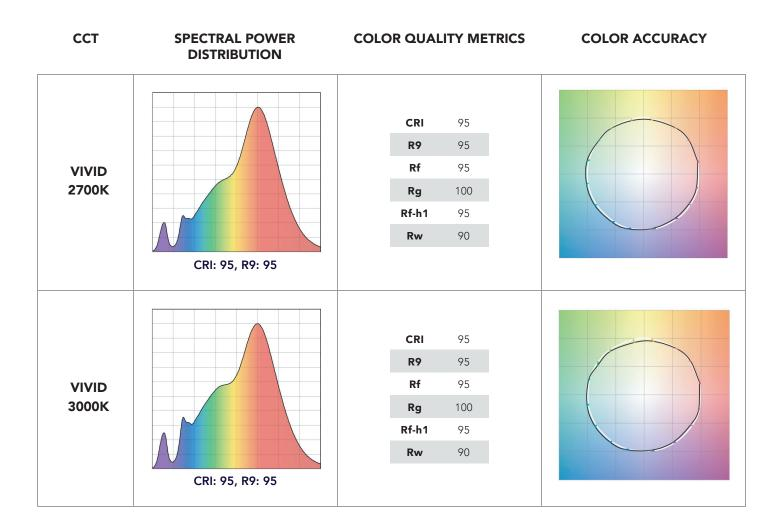


Note: Footcandles may be calculated by multiplying the CBCP of the desired model number by the percentage in the tables above

SPECIFICATIONS BY MODEL NUMBER* SORAA LED MR16-GU10 9W 120V

Model #	Product Code	CCT (K)	Beam Angle	Field Angle	CBCP (Cd)	Total Flux (Lm)	Efficacy (Lm/W)	McA
VIVID SERIES								
SM16GA-09-25D-927-03	02489	2700	25	38	2570	465	52	3
SM16GA-09-36D-927-03	02497	2700	36	54	1210	465	52	3
SM16GA-09-60D-927-03	02505	2700	60	84	470	465	52	3
SM16GA-09-25D-930-03	02493	3000	25	38	2700	490	54	3
SM16GA-09-36D-930-03	02501	3000	36	54	1280	490	54	3
SM16GA-09-60D-930-03	02509	3000	60	84	500	490	54	3

CCT: Correlated Color Temperature McA: White Point Accuracy in McA step SNAP: SORAA SNAP System Compatible



^{*}Specifications are at stable warm operating conditions (25°C ambient)