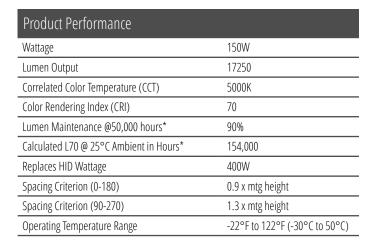


## 150W Wave Aisle Lighter Highbay

Order Code: HB61298

#### DLC Model# HWL-150C-AD



Physical Characteristics	
Input Cable Length	5ft.
Safety Cable Length	6ft. (2 pcs)
Fixture Color	Matte Silver
Weight	15.2 lbs
Width	5.4"
Length	46.4"
Height	4.0"

Electrical Characteristics	
Amperage Draw (Input Volts/Amps)	120/1.26 208/0.73 240/0.63 277/0.55
Surge Protection	4kV

### Regulatory Qualifications

cULus Listed

DLC Qualified - Model# HWL-150C-AD

#### Accessories

Add suffix "-S1" to order code for a factory installed fixture with a MOTION ONLY Sensor part # PH41623

Add suffix "-S2" to order code for a factory installed fixture with a MOTION/DIM/PHOTOCELL Sensor part # PH77409

For factory installed plug options see below

For plug options see accessories tab (NOT FACTORY INSTALLED)



#### Description

Venture Lighting's Wave Aisle Lighter Highbay fixtures are the optimal solution for upgrading existing HID or Fluorescent installations using high racking.

#### Construction

The high performance LED source is mounted to an aluminum heat sink which is designed to ensure proper thermal management of the system. This design allows for a cooler running LED chip which leads to longer lifetime, better efficacy, and color consistency. Fixtures are rated for an ambient operating temperature range -30°C to 50°C. Wave Aisle Lighter Highbay luminaires are water and dust resistant, with IP65 rating.

#### Optics

The optics are specially designed to have a 60° x 90° distribution which is ideal for aisle lighting applications.

#### Electrical

The power supply has a range of 120-277V, 50/60 Hz. 0-10V DC dimming capability is standard. The luminaire is rated for damp and dry locations.

#### NOTE:

\*Lumen maintenance data is based on LED testing per IESNA LM-80-08 and projected per IESNA TM-21-11

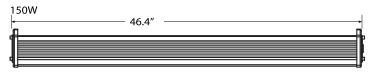






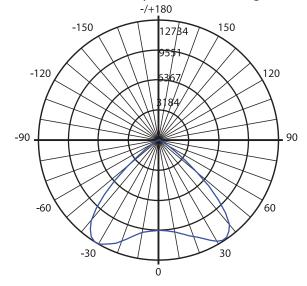


# Venture 150W Wave Aisle Lighter Highbay





#### Luminous Intensity Distribution Diagram











NEMA L5-15 NEMA L18-20P

NEMA L6-15

NEMA L7-15P

Plug Options*	Molded Plug Options with 11ft Cable*
"-P1" - NEMA L5-15P for 120V	"-P6-C" - NEMA L5-15P for 120V w/ Cable
"-P2" - NEMA L6-15P for 240V	"-P7-C" - NEMA L6-15P for 240V w/ Cable
"-P3" - NEMA L7-15P for 277V	"-P8-C" - NEMA L7-15P for 277V w/ Cable
"-P5" - NEMA L18-20P for 208V	"-P10-C" - NEMA L18-20P for 208V w/ Cable

NOTE: \* Add Suffix to Part# for Factory Installed option Factory installed plug options

(800) 451-2606 Fax: (800) 451-2605 2451 Enterprise Parkway East Twinsburg, Ohio 44087 USA E-mail: venture@adlt.com VentureLighting.com

